

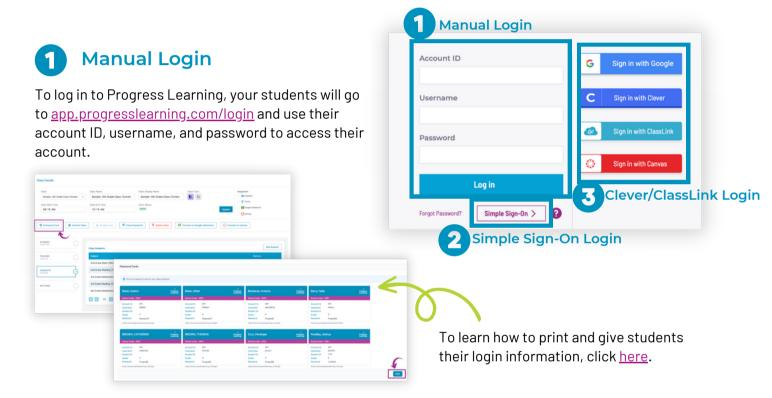


Prepare Student Login Information to Send Home



There is no student app for Progress Learning. We designed our program to be accessible for students on any device that has access to a web browser (Chrome, Firefox, Safari, etc.).

Students will need to use the URL, <u>app.progresslearning.com/login</u> to log in.



2 Simple Sign-On Login

If simple sign-on is enabled for K-1 students, they will log in by first clicking on the Simple Sign-On button. To learn more about the Simple Sign-On option, check out this article: <u>Activate Simple Sign-On for K-1 Students</u>. Here are <u>directions</u> teachers can provide to families on how to use Simple Sign-On at home.

3 Clever/ClassLink Login

If Progress Learning is rostered through Clever or ClassLink, students will not need a separate password for Progress Learning. They will log in through your campus portal and click on the Progress Learning logo on their dashboard to log in to their account.

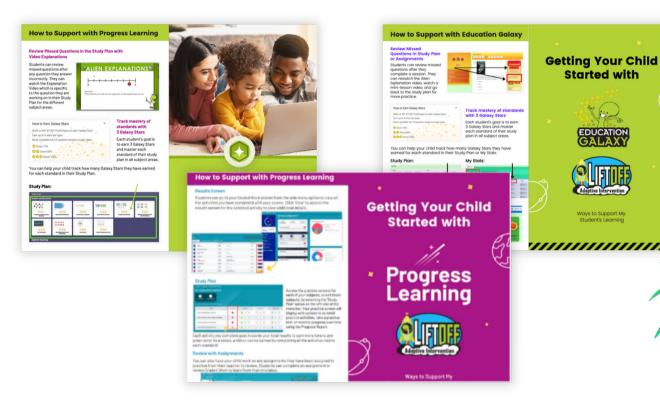
Students can also log in to their Clever/ClassLink portal from the Progress Learning login page. This will then redirect them to log in through the Clever/ClassLink portal.





Send Family Resources Home on Best Practices





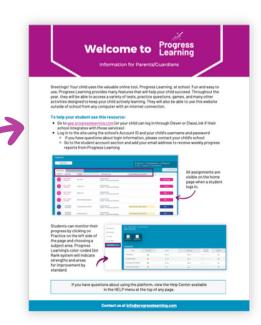
Connect families to Progress Learning by downloading and printing our family brochures. Progress Learning can be accessed on any device wherever there is an internet connection. Get the most out of Progress Learning by communicating its benefits to your families.

Teachers can print the family brochure front and back, fold it, and send it home as an info guide for families on how to use Progress Learning at home and support their students.

Download and print this family letter to send home with your students. This welcome letter will give families the first steps on how to start using Progress Learning at home with their child.

Click here to download these resources.







Student Activity Suggestions for Practice at Home



Option 1: Follow a Weekly Schedule for At-Home Practice

Here's a suggested weekly schedule of what students can do to review and practice in Progress Learning.

Monday	Work for 30 minutes in your Study Plan. K-5th grade students try to earn 3 Galaxy Stars to show mastery on a standard. 6th-12th grade students work toward turning at least 1 yellow dot or 1 pink dot into a green dot to show mastery on a standard.
Tuesday	Complete practice with videos in your Study Plan for two standards with the 10 question practice set questions. Write 3 reflections on what you learned for each video.
Wednesday	Take a practice test in your Study Plan and review any questions answered incorrectly. The results can be found in your Graded Work.
Thursday	K-8th grade students complete fluency practice in Skills Practice for 20 minutes. 6-12th grade students work to earn at least 5 tokens and celebrate practice in the Game Arcade.

Option 2: Empower Student Choice with Practice at Home

Have students complete this choice board to help them achieve three learning goals for the summer. Click <u>here</u> to download.



Option 3: Set Summer Goals for Practice at Home

Help students set goals of what to practice over the summer with student goal setting templates. Click <u>here</u> to download.

